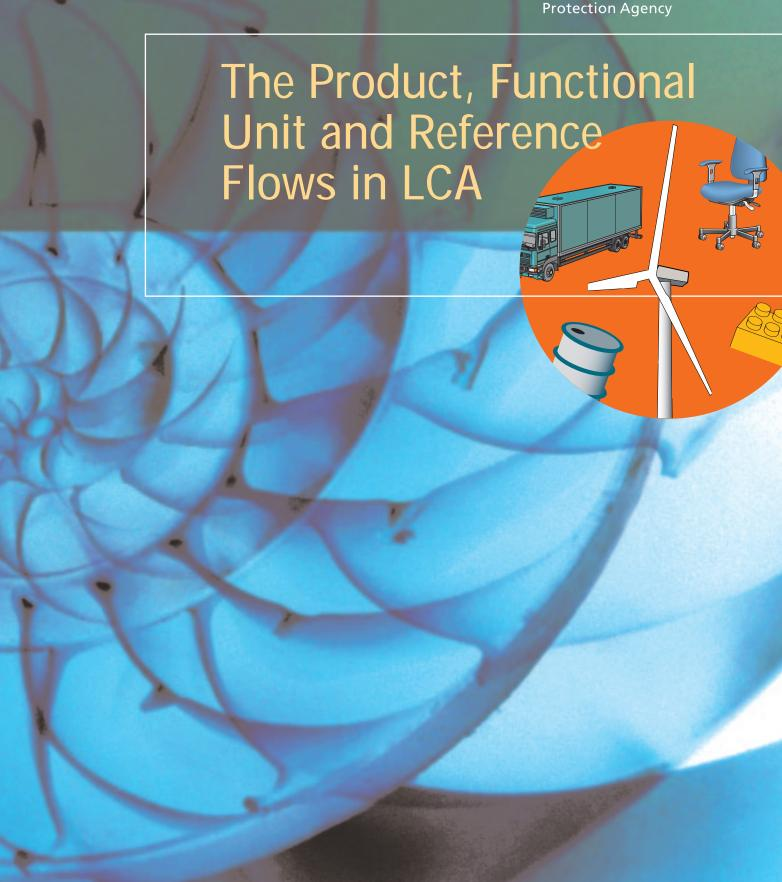
DANISH MINISTRY OF THE ENVIRONMENT

Environmental Protection Agency



Environmental News • No. 70 2004



Environmental Protection Agency

The Product, Functional Unit and Reference Flows in LCA

Bo Weidema
2.-0 LCA consultants

Henrik Wenzel Institute for Product Development

Claus Petersen Econet

Klaus Hansen The Danish Building Research Institute

List of Contents

lr	ntroduction to the series	5
Ρ	reface to the guideline	7
1	Summary	9
2	Introduction 2.1 Definitions and purpose 2.2 Relation to different applications	13
	of life cycle assessment	15
3	Procedure for determining the object of study,	
	the functional unit and the reference flows	19
	3.1 Determining the object of study	19
	3.1.1 Step 1: Describe the product by its properties	19
	3.1.2 Step 2: Determine the relevant market segment3.1.3 Step 3: Determine the relevant	23
	product alternatives	28
	3.2 Step 4: Define the functional unit	29
	3.3 Step 5: Determine the reference flows	33
	3.4 Summary of the procedure in checklist form	37
4	Specific concerns re. long time horizons	41
	4.1 Products with a long life time	41
	4.2 Studies with a long time horizon	42
5	Uncertainty	43
_	5.1 Causes of uncertainty	43
	5.2 Minimising uncertainties	44
Α	nnex 1.	
	Some important terms used in this document	10

Introduction to the series

Life cycle thinking and life cycle assessment are key elements in an integrated product policy. There is a need for thorough and scientific well-founded methods for life cycle assessment. Parallel to this, there is a need for simple, easy-understandable methods, which reflect life cycle thinking. Which method to use must depend on the goal and scope in each case, inclusive target group, publication strategy etc.

It is common for all life cycle assessments that they have to give a solid and reliable result. A result, that is a good foundation for the decisions subsequently to be made.

During the last 10 years a number of projects concerning life cycle assessment and life cycle thinking has received financial support.

The main results of projects on life cycle assessments will from 2000 and in the next couple of years be published as a mini-series under the Danish EPA's series Environmental News (Miljønyt).

As the projects are being finalised they will supplement the results of the EDIP-project from 1996. The tools, experience, advice, help and guidance altogether form a good platform for most applications of life cycle assessments.

Life cycle assessments is a field so comprehensive, that it is not likely to be possible to write one book, that will cover all situations and applications of life cycle assessments. The Danish EPA hopes, that the LCA-publications together will present the knowledge available to companies, institutions, authorities and others, who wish to use the life cycle approach.

The Danish Environmental Protection Agency, October 2000

Preface to the guideline

This guideline has been prepared within the Danish LCA methodology and consensus-creation project carried out during the period from autumn 1997 to 2003.

The guideline forms part of a series of guidelines dealing with key issues in LCA. These guidelines are planned to be published by the Danish Environmental Protection Agency during 2004.

A primary objective of the guidelines has been to provide advice and recommendations on key issues in LCA at a more detailed level than offered by general literature like the ISO standards, the EDIP reports, the Nordic LCA project and SETAC publications. The guidelines must be regarded as an elaboration of and supplement to this general literature and not a substitution for this literature. The guidelines, however, build on the line of LCA methodology known as the EDIP methodology.

It is important to note that the guidelines were developed by a consensus process involving in reality all major research institutions and consulting firms active in the field of LCA in Denmark. The advice given in the guidelines, thus, be said to represent what is generally accepted as best practice today in the field of LCA in Denmark.

The guidelines are supported by a number of technical reports, which present the scientific discussions and documentation for recommendations offered by the guidelines. These reports are also planned to be published during 2004. The guidelines and the technical reports are presented in the overview figure below.

The development of the guidelines and the technical reports was initiated and supervised by the Danish EPA Ad Hoc Committee on LCA Methodology Issues in the period 1997-2001.

The research institutions and consulting firms active in the development and consensus process are:

COWI, Consulting Engineers and Planners (Project Management) Institute for Product Development, Technical University of Denmark FORCE Technology The Danish Technological Institute

The Danish Building Research Institute DHI - Water and Environment

Dill - water and Environmen

Danish Toxicology Institute

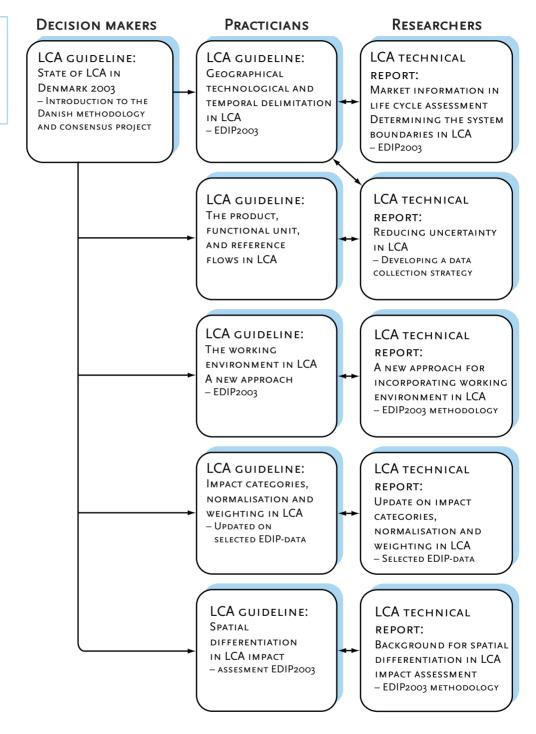
Rambøll

Carl Bro

ECONET

Danish Environmental Research Institute

GUIDELINES AND
TECHNICAL REPORTS
PREPARED WITHIN THE
DANISH LCAMETHODOLOGY AND
CONSENSUSPROJECT



1 Summary

The subject of this guideline is some of the first elements of a life cycle study, typically following immediately after the definition of the goal of the study (see also figure 2), namely:

- ly (see also figure 2), namely:
 the determination of relevant product functions and
- the definition of the functional unit, and the determination of the reference flows.

product alternatives (i.e the object of the study),

These elements can often be decisive for the results of a specific life cycle assessment. Therefore, it is important that these elements are performed with diligence.

The purpose of this guideline is to provide an unambiguous procedure for these elements of life cycle assessments.

Three different purposes are served by the mentioned elements:

- I. To determine the object of study, thereby making a first delimitation of the product systems to be studied. Example: Artificial outdoor-lighting with daylight-spectrum for existing European fittings.
- II. To provide a quantified reference unit (the functional unit) for all ot her data in the study. Example: Lighting 10 square metres with 3000 lux for 50000 hours with daylight spectrum at 5600 K.
- III. To determine the reference flows that provide equivalence between the alternative product systems in a comparative study. Example: 15 day light bulbs of 10000 lumen with a lifetime of 10000 hours compared to 6 daylight bulbs of 10000 lumen with a lifetime of 25000 hours.

The object of a life cycle assessment is the environmental impacts of a potential product substitution, i.e. the choice of one product instead of another (or the choice of a specific product instead of refraining from this product).

The functional unit describes and quantifies those properties of the product, which must be present for the studied substitution to take place. These properties (the functionality, appearance, stability, durability, ease of maintenance etc.) are in turn determined by the requirements in the market in which the product is to be sold.

The reference flows translate the abstract functional unit into specific product flows for each of the compared systems, so that product alternatives are compared on an equivalent basis, reflecting the actual consequences of the potential product substitution. The reference flows are the starting points for building the necessary models of the product systems.

SUBJECT AND PURPOSE Based on this, a step-wise procedure is described for these elements of a product life cycle study:

FIVE-STEP PROCEDURE

The procedure is divided in five steps:

- **Step 1:** Describe the product by its properties.
- **Step 2:** Determine the relevant market segment.
- **Step 3:** Determine the relevant product alternatives.
- **Step 4:** Define and quantify the functional unit, in terms of the obligatory product properties required by the relevant market segment.
- **Step 5:** Determine the reference flow for each of the product systems.

Table 1 gives an overview of the relations between the three purposes and the five steps in the procedure, and figure 1 gives a graphical summary of the information flow between the steps.

TABLE 1.
THE THREE PURPOSES
AND 5 STEPS OF THE
PROCEDURE

PURPOSE	STEPS IN PROCEDURE	DESCRIBED IN SECTION
I. DETERMINE OBJECT OF STUDY	 PRODUCT PROPERTIES MARKET SEGMENT PRODUCT ALTERNATIVES 	3.1.1 3.1.2 3.1.3
II. Provide quantified reference	4. Functional unit	3.2
III. PROVIDE EQUIVALENCE OF PRODUCT SYSTEMS	5. Reference flow	3.3

The entire procedure can be found in a checklist form in section 3.4, especially aimed at the reader who does not need the detailed justifications and examples, e.g. if you have previously read the guideline and just need to recapitulate the procedure in connection to a practical application.

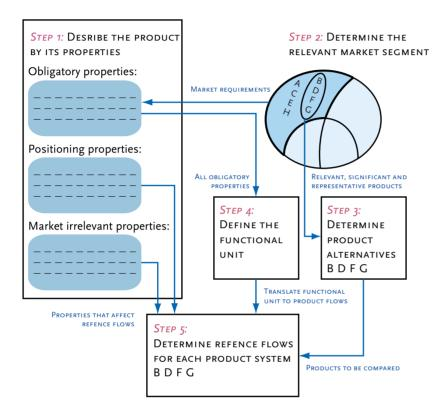


FIGURE 1.
INFORMATION FLOW
BETWEEN THE FIVE STEPS
IN THE PROCEDURE

In general, the procedure is independent of the application areas. However, the detailed procedure is mainly relevant for such applications where the compared products differ in properties (e.g. functionality, appearance, stability, durability, ease of maintenance). When studying a product substitution that involves only products with identical properties, the procedure may be followed less stringently. The same is true when looking exclusively at one specific product compared to refraining from this product.

VARIATION OF THE PROCEDURE FOR DIFFERENT APPLICATIONS

Although the procedure is described in five consecutive steps, it should be noted that it may often be relevant to perform the procedure in an iterative or concurrent way: The product properties described in step 1 may be determined at the same time as, or even from, information on the market segmentation (step 2). The product or the product alternatives (step 3) may be given in advance, and thus contribute to the definition of the relevant product properties (step 1). And the functional unit can be defined (step 4) without having first determined the relevant product or the product alternatives (step 3).

If the result of one or more steps in the procedure is questionable or uncertain (and especially if this is the case for the market segmentation of step 2), more scenarios should be applied to reflect the limited knowledge. The extent of such alternative scenarios depends on the needs of the target group for the study.

2. Introduction

2.1 DEFINITIONS AND PURPOSE

Products play a key role in the attempts to reduce the total environmental impact of human activities. This is because every human activity - and consequently its impacts on the environment – can be related to specific needs and the fulfilment of these needs by material or non-material products. Different products, causing different environmental impacts, may fulfil the same need. Thus, environmental impacts may be reduced by substituting between products. The purpose of life cycle assessments is to assess the possible environmental impacts of such product substitutions, i.e. the choice of one product instead of another (or the choice of a specific product instead of refraining from this product).

PRODUCT SUBSTITUTIONS

All products are produced to perform one or more functions, providing one or more services, fulfilling one or more customer requirements. For example, the function of an office chair can be expressed in terms of "seating support for one computer workstation for one year" with some additional minimum requirements with respect to durability, strength, stability, safety and comfort, including adjustments of seat and backrest, arm rests etc.

PRODUCT FUNCTIONS

For a specific life cycle study, the different product functions and ways of fulfilling them are not all of equal relevance. Therefore, as part of defining the scope of the study it is crucial to determine the studied functions, the relevant alternative solutions to fulfil these functions, and to ensure the equivalence of the compared alternatives.

DIFFERENT FUNCTIONS
ARE RELEVANT IN
DIFFERENT CONTEXTS

Some important definitions are:

A functional unit is a quantified description of the performance of the product systems, for use as a reference unit. Example: Lighting 10 square metres with 3000 lux for 50000 hours with daylight spectrum at 5600 K.

DEFINITIONS

A reference flow is a quantified amount of product(s), including product parts, necessary for a specific product system to deliver

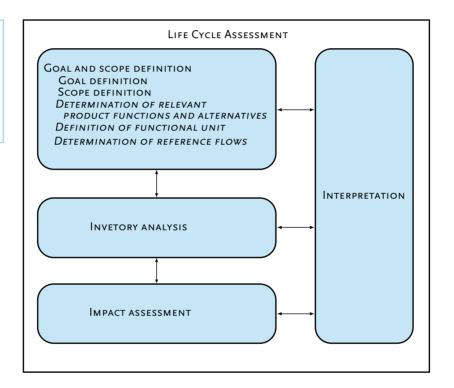
the performance described by the functional unit. Example: 15 daylight bulbs of 10000 lumen with a lifetime of 10000 hours. The reference flow is the starting point for building a model of the product system.

Further definitions of important terms used in this document can be found in Annex 1.

THE PLACE IN AN LCA

The issues dealt with in this guideline (the determination of relevant product functions and product alternatives, the definition of the functional unit, and the determination of the reference flows) are part of the scope definition of a life cycle assessment. Thus, they are some of the first elements in a life cycle assessment, typically following immediately after the definition of the goal of the study as seen in Figure 2.

FIGURE 2.
THE POSITION OF THE
ISSUES OF THIS GUIDELINE IN THE OVERALL
FRAMEWORK OF A
PRODUCT LIFE CYCLE
ASSESSMENT



THE PURPOSE WITHIN THE LCA

Three different purposes are thereby served:

- I. To determine the object of study, thereby providing a first delimitation of the product systems to be studied.
- II. To provide a quantified reference unit for all other data in the study.
- III. To determine the reference flows that provide equivalence between the alternative product systems in a comparative study.

These three purposes are reflected in the step-wise procedure, described in Chapter 3.

The purpose of this guideline is to provide an unambiguous procedure, based on an identification and analysis of the conditions of the market segment in which the analysed products are to be sold. The aim of the procedure is to minimise the arbitrariness in performing this crucial phase of life cycle assessments.

THE PURPOSE OF THIS GUIDELINE

2.2 RELATION TO DIFFERENT APPLICATIONS OF LIFE CYCLE ASSESSMENT

In general, applications of life cycle assessments differ in two dimensions:

- ➤ with regard to the time horizon of the study (short/medium or long term as determined by the period for which the conclusions of the life cycle study should be valid, plus the duration of the consequences of the possible decision on the affected processes), and
- with regard to how specific the object of study is defined (a specific product for a specific market or a group of products aimed at several markets).

This gives four possible application areas, differing with respect to the product functions and product alternatives to be covered, see Table 2.

In all situations, the coverage is determined by those functions of the product, which are (expected to be) required in the market segment, in which the product is to be sold. Thus, differences between application areas are due to differences between the affected markets. This is further elaborated in Chapter 3.

DIFFERENCES BETWEEN APPLICATIONS ARE DUE TO DIFFERENCES IN THE AFFECTED MARKETS

TABLE 2.

MAIN CATEGORIES OF
APPLICATION AREAS,
ILLUSTRATED BY FOUR
EXAMPLES. THESE FOUR
EXAMPLES (ALSO
SHOWN IN FIGURE 3)
WILL BE USED
THROUGHOUT THIS
GUIDELINE

COVERAGE OF SOLUTION SPACE	SPECIFIC SOLUTIONS (RELATIVELY SPECIFIC DEFINITION OF THE PRODUCT BE TO STUDIED)	BROAD COVERAGE OF SOLUTIONS (BROADER DEFINITION OF THE OBJECT OF STUDY)
TIME HORIZON	,	
SHORT TO	Typically: Enterprise internal	Typically: Studies aimed
MEDIUM TERM	STUDIES AIMED AT SUPPORTING	AT DEFINING ECOLABELLING
	CHOICE OF SUPPLIERS OR MARKETING CLAIMS	CRITERIA FOR A PRODUCT GROUP
	The goal of such studies	COVERING REPRESENTATIVE
	WILL BE VERY NARROWLY	PRODUCTS IN THE RELEVANT
	DEFINED IN RELATION TO THE EXISTING PRODUCTS OF	MARKET SEGMENT
	THE ENTERPRISE	
		Example: Marketing
	Example:	EU eco-labelling criteria for
	INFORMATION ON A SPECIFIC CHAIR	COMPUTER WORKSTATION CHAIRS
LONG TERM	Typically:	TYPICALLY:
	FOR PRODUCT DEVELOPMENT	STUDIES AIMED AT
		SUPPORTING SOCIETAL ACTION PLANS AND LEGISLATION
	The goal of such studies	Such studies cover
	IS STILL LINKED TO THE SPECIFIC	NOT ONLY REPRESENTATIVE
	INTERESTS OF AN ENTERPRISE,	PRODUCTS IN A MARKET,
	BUT DUE TO THE LONGER	BUT ALSO FUTURE CHANGES
	TIME HORIZON, IT MUST	IN THE MARKET AS WELL AS
	COVER A WIDER RANGE OF DEVELOPMENT ALTERNATIVES	THE POTENTIAL PRODUCTS IN THIS MARKET
	DEVELOT WEIN FALLENNATIVES	TITIS WARKET
	Example:	Example: Strategic planning
	DESIGN FOR REUSE	OF OFFICE CHAIR DISPOSAL IN
	OF A SPECIFIC CHAIR	DENMARK.

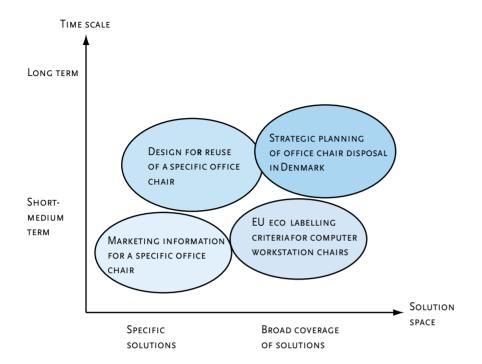


FIGURE 3.
THE FOUR EXAMPLES IN RELATION TO THE APPLICATION AREAS.

Despite the differences in coverage shown in Table 2, it is still the same *procedure*, which should be used to determine the product functions, the studied product alternatives, the functional unit, and the reference flows, independently of the application area.

However, the procedure may be followed less stringently if the studied product substitution involves only products with identical properties, e.g. when the difference between the products is only relating to modification of some production processes which do not affect the properties of the product as such. As there are no performance differences between the analysed product systems, all steps except step 4 (see Chapter 3) can be dealt with more quickly or even skipped altogether. The same is true when looking exclusively at one specific product compared to refraining from this product.

Also, for enterprise specific studies, step 3 in the procedure, the determination of the relevant product alternatives (Section 3.1.3), may be dealt with less stringently, in that the enterprise has a large degree of freedom to define what it regards as relevant alternatives. Nevertheless, even enterprise internal studies should seek to reflect the actual consequences of the decision to be supported, and should therefore include the product alternatives, which are expected to be affected by the decision, which typically means the products that are (expected to be) available on the relevant market.

THE PROCEDURE ITSELF IS INDEPENDENT OF APPLICATION AREAS...

...BUT THE PROCEDURE
MAY BE FOLLOWED LESS
STRINGENTLY UNDER
SOME CONDITIONS

ITERATION OF THE PROCEDURE

Although the procedure in Chapter 3 is described as five consecutive steps, it should be noted that it may often be relevant to perform the procedure in an iterative or concurrent way:

The relevant product properties described in step 1 may be determined at the same time as, or even from, information on the market segmentation (step 2), as also shown in Figure 1. The product or the product alternatives (step 3) may be given in advance, and thus contribute to the definition of the relevant product properties (step 1). And the functional unit can be defined (step 4) without having first determined the relevant product or the product alternatives (step 3), as can also be seen from Figure 1.

The initial steps of the procedure may also be revisited in light of information arising from the more detailed definition of the functional unit (step 4) or the investigations made to determine the reference flows (step 5). For example, considering the scale of the study (part of step 4) may lead to a reconsideration of the relevant markets (step 2).

In a similar way, new information may appear during the later phases of the life cycle assessment (inventory analysis, impact assessment, and interpretation) that requires a revision of the scope definition. An example of this is the situation described in section 3.2, where a difficulty occurring during data collection (the separation of the investigated product from another product) can be solved by adjusting the functional unit.

In the end, the results from all 5 steps must be consistent.

3. Procedure for determining the object of study, the functional unit and the reference flows

3.1 DETERMINING THE OBJECT OF STUDY

The object of a life cycle assessment is the environmental impacts of a potential product substitution, i.e. the choice of one product instead of another (or the choice of a specific product instead of refraining from this product). The functional unit describes those properties of the product, which must be present for the studied product substitution to take place. These properties are in turn determined by the requirements in the market in which the product is to be sold.

BACKGROUND

Therefore, the first steps in the five-step procedure are:

Step 1: Describe the product by its properties

Step 2: Determine the relevant market segment

At the same time, the identified product functions and the market segment delimit the products that may be involved in a product substitution, so that the next step can be a further specification of the product alternatives to be included in the study:

Step 3: Determine the relevant product alternatives

3.1.1 STEP 1: DESCRIBE THE PRODUCT BY ITS PROPERTIES

The purpose of this step is to identify - out of all the properties of the studied product – those properties that shall be included in the functional unit and/or in the determination of the reference flow.

The product properties may be divided in three groups depending on their importance:

- ➤ Obligatory properties that the product must have in order to be at all considered as a relevant alternative. These are the properties that are included in the functional unit. Example: A beverage container must not leak.
- ➤ Positioning properties that are considered nice to have by the customer and which may therefore position the product more favourably with the customer, relative to other products with the same obligatory properties. Example: A beverage container may be more or less easy to handle.
- ➤ Market-irrelevant properties that do not play a role for the customer's preferences. Example: A (refillable) beverage container may be more or less easy to clean.

Both positioning and market-irrelevant properties may be of importance to the reference flows (see section 3.3). **STEP 1, 2 AND 3**

THREE GROUPS OF PRODUCT PROPERTIES

The same product property may be placed in different groups in different markets (see section 3.1.2). A company-internal study, comparing different options in the product development, may define additional properties as obligatory for their own brand, although they are only regarded as a positioning properties on the general market (and would be determined as such in a more generic life cycle assessment comparing this brand with other brands).

PROPERTIES

Properties may be related to:

- > Functionality, related to the main function of the product
- > Technical quality, such as stability, durability, ease of maintenance
- > Additional services rendered during use and disposal
- > Aesthetics, such as appearance and design
- ➤ *Image* (of the product or the producer)
- > Costs related to purchase, use and disposal
- > Specific environmental properties

Functionality, aesthetics, and image characterise the primary services provided to the user.

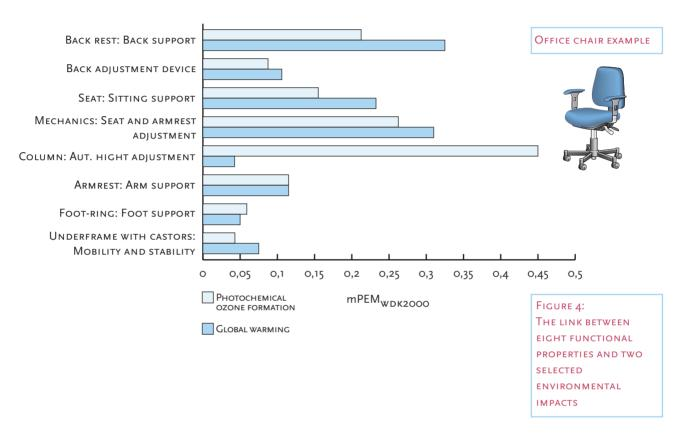
Technical quality and *additional services* ensure the primary services during the expected duration of these. Although durability may be included as part of the technical quality, it should be noted that most of the mentioned properties have a time aspect.

Therefore, it is often important to specify the desired properties also in terms of the (minimum) period of time for which these properties are expected to last. For some products and/or properties, there may be a gradual decline in the expectations over time. The time aspect is treated in more detail in Chapter 4.

Environmental properties may be included among the properties included in the functional unit. However, since the very purpose of a life cycle assessment is to study the environmental impacts of the products, it is not meaningful to state in advance that the studied products should have such general properties as "environmentally friendly" or "non-toxic." If environmental properties are included as obligatory, they must be expressed as specific properties, like "the seat and back rest must allow for recycling of the foam", so that it is possible to judge - prior to the life cycle study - whether a product has the required property.

In developing more environmentally friendly products, it is important to understand the relationship between the individual properties and the environmental impact (see figure 4 for an example). If the environmental impacts are particularly linked to specific properties, it is especially important to consider whether these "environmentally costly" properties are obligatory or positioning, and whether it is possible to influence the trade-off

made by the customer between the properties in question and the environmental properties of the product, e.g. by environmental information to the customer.



Information on obligatory properties for a specific market segment can be obtained from:

- INFORMATION SOURCES
- ➤ the marketing departments of the enterprises supplying products to the market segment,
- > retailers,
- ➤ industrial organisations,
- > industrial research institutions and industry consultants,
- > regulating authorities and standardisation bodies,
- > marketing and consumer research institutions.

Issues regulated in national and international legislation and standards will typically be obligatory properties.

General obligatory properties of the office chair

ISO (and coming CEN) standards for office chairs comprise both technical properties such as strength (e.g. ISO 7173), stability (e.g. ISO 7174-1), and safety (e.g. prEN 1335) and functional properties such as adjustments of seat height, depth and width, seat inclination, backrest height, width and inclination and arm rests length and width and more, see also Table 3.





THE ROLE OF NON-OBLIGATORY PROPERTIES The obligatory properties give a good description of what is required for products to substitute each other. However, the amount of substituted product or the interaction with other product systems may be determined by other properties.

To ensure the equivalence between compared products, it is therefore necessary to analyse systematically all product properties and judge for each one whether it leads to differences in the amount of substituted product or in the interaction with other product systems.

OFFICE CHAIR EXAMPLE



Non-obligatory properties of the office chairs

If the chairs have different lifetimes (beyond the obligatory minimum of 5-7 years), this may lead to a difference in the amount of chairs necessary to fulfil the main function over time.

If the seat cover on one chair needs more maintenance while the other is maintenance-free - or if one of the chairs lead to a need for adjustments in other office equipment while the other matches the existing office - additional functions of other systems (oil for maintenance, other office equipment) will have to be included to give a full description of the consequences of the product substitution.

If several such additional properties can be identified, it is important to investigate whether one of the properties can be identified as the one determining the difference in performance.

Examples of determining properties:

In comparing different alternatives for hand drying, the technical properties of the tissue paper such as mass, absorption-power and tensile strength, may all influence the number of tissue papers used. However, these properties may all turn out to be irrelevant if in practice it is the dispenser design that determines the amount of paper used. Similarly, technical specifications of electrical hand driers, such as the volume of air and its temperature, may be irrelevant for comparing relative performance, if the actual operating time and energy consumption of the devices are fixed by other factors, e.g. built-in timers that give a fixed time per hand-drying event to be multiplied with the effect of the device.

In comparing alternative types of walls in buildings, the property that determines the material consumption will often vary with the specific type of wall, depending on the chosen material or construction principle. This implies that it is not possible to identify a single determining property common to all the compared wall types. However, for each individual wall alternative, a determining property may be identified. For one wall type, the determining parameter may be durability, for another it may be strength, and for a third it may be sound or heat insulation.

It should be noted that differences in performance between the compared alternatives often appear when choosing a (too) narrow product perspective,

i.e. when studying intermediate products, components, or products that are otherwise very dependent on other products. Such performance differences, and the consequent need for adjustments (see section 3.3), can often be avoided by choosing a broader function-based perspective, i.e. based on the needs fulfilled by the products (e.g. "lighting" and "cooling of food") rather than based on the physical products themselves (e.g. "lamps" and "refrigerators"), see also the office chair example in section 3.1.2).

It is normally assumed that the price (typically a positioning property), is approximately the same for all the compared alternatives, so that the overall economy of the buyer is not affected. However, in some situations, there is a significant price difference between the different alternatives at the level of the end consumer, so that it is relevant to consider that the money saved on the cheaper alternatives will eventually be liberated for alternative consumption in the customer segment affected by the price difference. If you wish to model the environmental impacts of this situation correctly, the product systems of the cheaper alternatives may have to be adjusted to include this additional consumption, following the procedure outlined in section 3.3.

PRICE AS A RELEVANT PROPERTY

3.1.2 STEP 2: DETERMINE THE RELEVANT MARKET SEGMENT

The purpose of this step is to identify the market segment in which the potential product substitution is taking place.

Markets are typically differentiated

- ➤ geographically,
- > temporally, and
- ➤ in customer segments.

The geographical segmentation of a market may be determined by differences in:

- ➤ natural geography (climate, landscape, transport distances etc.),
- regulation or administration (regulation of competition and market transparency, legislative product requirements, product standards, taxes, subsidies),
- > consumer culture.

Geographical segmentation

The market for office chairs is regionally segmented, which means that chairs sold in Europe are almost exclusively produced in Europe, with additional national submarkets, so that the majority of chairs sold in Denmark are produced in Denmark.

The markets are to a high extent regulated by legislative requirements.

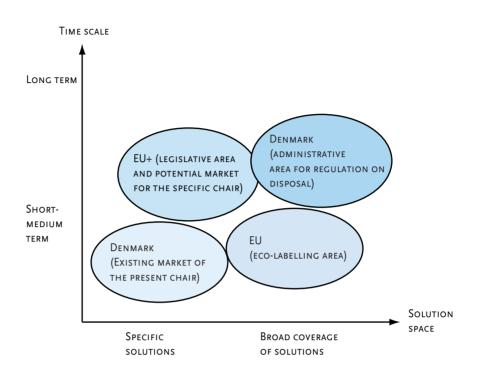
MARKET SEGMENTS

GEOGRAPHICAL SEGMENTATION

OFFICE CHAIR EXAMPLE



FIGURE 5.
GEOGRAHICAL MARKET
SEGMENTS FOR THE
FOUR EXAMPLES
IN FIGURE 3



TEMPORAL SEGMENTATION

Temporal segmentation of markets is common for service products (e.g. peak hours and night hours in electricity consumption, rush hours in traffic and telecommunication, seasons in the tourist industry). For physical goods, markets are generally only segmented temporally when adequate supply or storage capacity is missing, either due to the nature of the product (e.g. food products), or due to immature or unstable markets, as has been seen for some recycled materials. This temporal segmentation should be distinguished from the fact that markets generally develop in time, e.g. governed by developments in fashion and technology, and that both geographical and temporal segmentation and customer segmentation therefore may change over time. This latter issue is dealt with in chapter 4.

Each geographical market is typically divided into a number of customer segments.

CUSTOMER SEGMENTS

Customer segments are generally defined in terms of clearly distinct function-based requirements, i.e. based on the needs fulfilled by the products rather than based on the physical products themselves. Very similar products may serve different needs and hence serve different markets. And very different products may serve the same need, thus being in competition on the same market.

Thus, in a life cycle study for a specific company, the product group "office chairs" could be too broad a market delimitation. Instead, a specific use situation (and customer group) for office chairs must be identified.

Alternatively, in more strategic contexts, the product group "chairs" may be

seen as too narrow a definition, either because it excludes other ways of providing seating support, or because the chairs are only one component in a complete interior solution for the office. This definition is not arbitrary, but depends on whether the results of the life cycle study is to be applied for a specific or a more broadly defined market.

Differences in customer requirements may be based on differences in the purchase situation, the use situation, customer scale, age, sex, education, status, "culture", attitudes etc.

To have a practical relevance, segments must be:

- ➤ of a size that can provide adequate revenue to support a separate product line.
- ➤ clearly distinct and with a minimum of overlap, so that all products targeted for a segment are considered substitutable by the customers of this segment, while there should be low probability that a product targeted for another segment would be substitutable, implying that product substitution from segment to segment can be neglected.

Customer segments

A small survey of the Danish office chair market has been made by acquiring marketing material from a number of suppliers, by telephone interviews with both suppliers and purchasers and by personal interviews with two leading manufacturers.

From discussions with a Danish office chair manufacturer, it has become clear that at least four well distinguished customer segments exit, based on four different working situations. These may be named after the working situation in question: 1) the labourer's chair, 2) the computer workstation chair, 3) the manager's chair, and 4) the 24-hour chair. The latter constitutes only a very limited market, and is not addressed further here. The other markets are shown in Figure 6 together with some parameters that describe them.

OFFICE CHAIR EXAMPLE



FIGURE 6.

SEGMENTATION OF THE

OFFICE CHAIR MARKET,

PRIMARILY BASED ON

THE TYPE OF WORKING

SITUATION

Р	R	I	C	E

MARKET	GENERAL	OBLIGATORY	Most important
SEGMENT	DESCRIPTION	PROPERTIES	POSITIONING
			PROPERTIES
The manager's	Design-	Seat Hight	Aestethics
CHAIR	ORIENTED	ADJUSTABLE	
			IMAGE
	Меріим		
	FUNCTIONALITY		Functionality
The computer	Functionality	Seat Hight	Ergonomic
WORKSTATION	ORIENTED	ADJUSTABLE	PROPERTIES
CHAIR			
	ERGONOMIC	BACK REST	Functionality
		ADJUSTABLE	
	Increased		
	FUNCTIONALITY	SEAT	
	FOR INCREASE IN	INCLINATION	
	PRICE	ADJUSTABLE	
The labourer's	LOW PRICE	Seat hight	Price
CHAIR		ADJUSTABLE	
	Low	BACK REST	
	Functionality	ADJUSTABLE	

The labourer's chair is intended for the labourer, who is sitting on the chair at intervals only and not for many hours at the time, and who has intermittent standing and/or walking working positions. The computer workstation chair is intended for the worker, who is primarily sitting, and who is working behind a visual display unit (VDU), e.g. a computer, for a significant part of the day (at least two hours a day). The manager's chair is intended for the design-oriented person. This person is not working much on computer, writing, or drawing, but rather reading, talking on the telephone and the like. This chair could typically be for the employer or senior employee, to whom design, aestetics, and image/representativity to customers are important issues.

According to the office chair manufacturer, there is only very little overlap between these groups of customers. This is much in line with the findings of the market survey, from which it is clear, that the chairs on the market are targeted to each of the outlined customer types. Furthermore, the grouping is emphasised by the specific legislative requirements for seat inclination for the computer workstation chair. The probability that a chair targeted for one segment should sell to a customer in one of the other segments is small, so that the product substitutability from segment to segment can be neglected. This implies that life cycle studies of office chairs should consider each of the market segments separately and not allow for comparisons between them.

Information on market segmentation can typically be obtained from the marketing departments of the enterprises supplying products to the market. If information cannot be obtained directly from the market suppliers, possible secondary sources are:

- > retailers, which cover more than one segment,
- ➤ industrial associations,
- > industrial research institutions and industrial consultants,
- ➤ regulating authorities and standardisation bodies (with respect to differences between administrative areas),
- > marketing and consumer research institutions,
- > trade statistics (especially regarding geographical segmentation).

The above considerations of market segmentation and substitutability of products are of crucial importance in defining the scope of a life cycle study, when the compared products differ in appearance and/or functionality. Since the environmental impacts to be assessed are a direct consequence of the product substitutions, only product substitutions that can be expected to take place in practice should be included in the assessment. If the anticipated product substitutions do not occur in practice, the environmental impacts will be different from the ones assessed by the study.

THE IMPORTANCE OF CONSIDERING THE MARKET CONDITIONS

In parallel, the environmental impacts will also be different from the ones assessed by the study, if the assessment excludes product substitutions that can be expected to take place in practice. Therefore, it is important to include in the study all relevant product alternatives. This is treated in further detail in the following section.

Due to the importance of these steps, the market segmentation is one of the places where it may be relevant to apply several alternative scenarios to reflect the limits of knowledge.

Table 3.

Selected technical Properties of Office Chairs divided in Obligatory (O) and Positioning (P)
IN DIFFERENT MARKET SEGMENTS

PROPERTY		MARKET SEGMENT	
	Labourer's	Computer	Manager's
	CHAIR	WORKSTATION	CHAIR
		CHAIR	
Seat height adjustable	0	0	0
Back rest adjustable	0	0	
Back rest inclination	0	0	Р
ADJUSTABLE			
Seat inclination		0	Р
ADJUSTABLE			
Arm rest available	Р	0	0
Arm rest adjustable	Р	Р	
Roller brakes and choice	Р	Р	Р
OF SOFT AND HARD ROLLERS			
Angle between seat and		Р	Р
BACK REST ADJUSTABLE			
Sophistication of chair		Р	Р
MOVEMENT			
Seat depth adjustable		Р	
AND POSITION LOCKABLE			

3.1.3 STEP 3: DETERMINE THE RELEVANT PRODUCT ALTERNATIVES

The products that *may* be involved in a product substitution are delimited by the relevant market segment, as identified in the procedure described in the previous sections. Whether all of the possible products also *shall* be included in the study, depends on the goal of the study.

Thus, the purpose of this step in the procedure is to determine what products shall be included in the study.

An enterprise internal study may be performed for a very specific purpose, which gives a large degree of freedom to define what is regarded as relevant alternatives. Public applications, on the contrary, are typically aimed at influencing a predetermined market and must, therefore, relate to the products that are (expected to be) available on this market.

For example, to determine ecolabelling criteria for office chairs, a study should include a representative selection of the product alternatives, which can substitute each other in the relevant market segment. A more narrow selection would be perceived as unfair to the excluded alternatives and not reflecting the true potential for environmental improvement. A broader selection would be seen as suggesting irrelevant alternatives and thus also as an unfair comparison. An enterprise internal study of the same chairs may - without causing such problems - be limited to study different alternatives within the product range of the enterprise itself or that of its closest competitors. Nevertheless, even enterprise internal studies should seek to reflect the actual consequences of the decision to be supported, and should therefore include the product alternatives, which are expected to be involved.

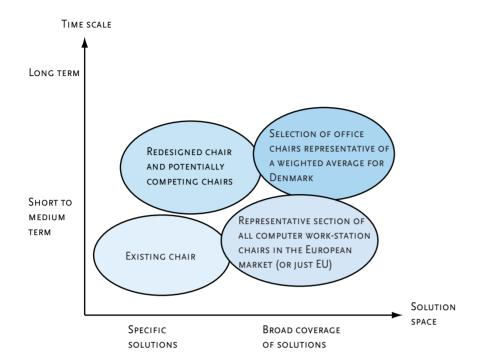


FIGURE 7.
RELEVANT PRODUCT
ALTERNATIVES FOR THE
FOUR EXAMPLES IN
FIGURE 3.

3.2 Step 4: Define the functional unit

The functional unit is the central hub of any life cycle assessment, since it provides the reference to which all other data in the assessment are normalised.

In a comparative study, the functional unit shall be the same for all the compared product systems. This is a prerequisite for ensuring equivalence among the product systems (see also section 3.3).

In general, it is a prerequisite for defining the functional unit that the relevant market segment and the obligatory product properties have been determined, as described in the previous steps (section 3.1).

Thus, what remains in step 4 is mainly the quantification:

Step 4: Define and quantify the functional unit, in terms of the obligatory product properties required by the market segment.

The functional unit should as far as possible relate to the functions of the product rather than to the physical product. For example, rather "seating support for one person working at a computer for one year" than "one computer workstation chair", rather "freezing capacity of 200 dm3 at -18°C" than "one 200 dm³ refrigerator", rather "annual lighting of a work area of 10 square metres with 30 lux" than "bulbs providing 30000 lumen for one year". In this way, it is ensured that all obligatory properties - as well as the duration of the product performance - are addressed.

As a reference unit, the size of the functional unit is - in principle - arbitrary. In general, it does not matter whether the office-chair study is normalised to seating support for 0.28 persons, 1 person, 1000 persons or 1.4 million persons.

However, two concerns may be relevant when deciding on the size of the functional unit:

- > the scale of the studied product substitution,
- ➤ the ease of comparison of the outcome of the study to other known quantities.

SCALE OF THE STUDY

The studied product substitution may be small or large. A large substitution is defined as one, which affects the determining parameters for the overall technology development. Thereby, the studied substitution may in itself lead to new technologies being brought into focus. It can be a change so large that it affects the general trend in the market volume, e.g. from decreasing to increasing, whereby a new technology comes into play. It may also be a change so large that it overcomes a constraint which otherwise prevents the use of a specific technology. Further, a change may be so large that it affects the production costs of the involved technologies, e.g. through economies of scale. For such instances, it may be misleading if the functional unit is chosen independently of the actual scale of the studied substitution. When studying substitutions involving the entire market of a major product or process, e.g. studies dealing with the entire waste handling system of a region or studies dealing with legislation or standards for an entire sector, it is relevant to choose a functional unit of the same size as the affected market.

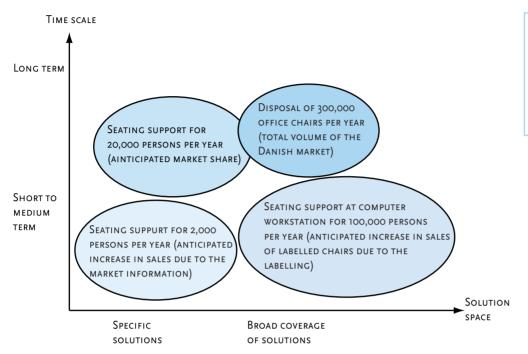


FIGURE 8.
THE BASIC FUNCTIONAL UNIT OF THE 4
EXAMPLES IN FIGURE 3,
TAKING INTO ACCOUNT THE SCALE OF THE
STUDIED SUBSTITUTION

Often, however, life cycle studies deal with small substitutions, which do not affect the overall trends in market volumes, nor the constraints on and production costs of the involved technologies. Therefore, the consequences of the substitution can be assumed linearly related to the size of the substitution so that the precise size of the functional unit will have no importance for the interpretation of the results.

For such small substitutions, another concern may be relevant: When presenting the outcome of the study, it should be as easy as possible to compare the outcome to something well-known to the reader. For this reason, the environmental exchanges are typically normalised to the annual exchanges from a region, from an average person living in this region (person-equivalents as in the EDIP-method), or from the average monetary expenditure in this region. To ease this normalisation, and to present the results in an easily comprehensible way, it may be an advantage to set the size of the functional unit equal or close to the annual per capita consumption of the studied product in the studied market segment.

In some instances, two products may be so closely linked that the separation of some of the processes in their life cycle may lead to an increase in uncertainty. If all the analysed product systems provide the same amount of such linked products, this additional uncertainty may be avoided by including both products in the functional unit.

Ease of comparison

EXPANDING THE FUNCTIONAL UNIT

Example:

In a study comparing beverage containers, data for the distribution will relate to the beverage + container, and a separation would lead to an uncertainty in determining how much of the transport to allocate to the container. This additional uncertainty can be avoided by expanding the functional unit to include the transport of the beverage. The expanded systems are still comparable, since the functional unit for the containers will typically be related to the volume of beverage protected and distributed, so that all the compared product systems will distribute the same amount of beverage. The same procedure may be used for other processes where the beverage and the containers are treated together, e.g. pasteurisation.

INVENTORY RESULT
RELATES TO THE RESULT
OF ADDING OR
SUBTRACTING ONE
FUNCTIONAL UNIT

The outcome of the study, as e.g. presented in the inventory tables, represents the environmental exchanges resulting from adding or subtracting one functional unit compared to the other systems studied, or by fulfilling the performance described by the functional unit compared to not fulfilling this performance. It should not be understood to represent the environmental exchanges of the functional unit in itself, since the result may to a larger or minor degree come from interactions with other product systems (see also the text on system expansion in section 3.3)



Example:

In a comparison of 0.5-litres one-way bottles with 0.4-litres returnable bottles, the difference in volume may have been determined to affect the consumption of the beverage (see more on this in the example in section 3.3), so that the introduction of the returnable bottles is expected to lead to a decrease in consumption, e.g. from 4 million litres (in 8 million 0.5-litre bottles) to 3.6 million litres (in 9 million 0.4-litre bottles). Thus, the amount of beverage is expected to decrease even though the number of bottles increases. In this case, the product system of the 0.5-litre bottles will have to be expanded with the production of 0.4 million litres of beverage, in order to give a complete description of the consequences of a product substitution with the 0.4-litre bottles-system. In this case, the functional unit of the study is still "containment of xx litres of beverage" while the large part of the environmental exchanges reported for the 0.5-litre bottles-system will come from the production of beverage. This means that these data cannot be taken and uncritically used in another study, not even in a study with the same functional unit, unless the described system expansion is equally relevant in the other study.

3.3 STEP 5: DETERMINE THE REFERENCE FLOWS The final step in the procedure is:

Step 5: Determine the reference flow for each of the product systems.

A *reference flow* is a quantified amount of the product(s), including product parts, necessary for a specific product system to deliver the performance described by the functional unit.

For a composite product, the reference flow will typically be identical to the parts list of the product, multiplied by a factor to scale it to the functional unit.

The purpose of the reference flows is to translate the abstract functional unit into specific product flows for each of the compared systems, so that product alternatives are compared on an equivalent basis, reflecting the actual consequences of the potential product substitution.

The reference flows must take into account all those properties (whether obligatory, positioning, or market-irrelevant), which were identified in step 1 (section 3.1.1) as determining for a performance difference. It is not just the obligatory product properties that determine the amount of substituted product or the interaction with other product systems. For example, the ease of handling and cleaning a beverage container (positioning and non-market relevant properties, respectively) can influence the amount of car-driving on behalf of the consumer and the type and amount of cleaning agent, respectively.

For each of the properties identified as having a determining influence on the amount of product necessary, a relative measure must be determined of the extent to which the studied products are expected to substitute each other.

A RELATIVE MEASURE OF THE SUBSTITUTION

Examples:

In a comparison of lighting alternatives, 3 bulbs of 3000 lumen may be substituted by 2 bulbs of 4500 lumen if the bulbs can be placed so that the distribution of light is equal (or so that the difference is acceptable to the user). If the bulbs have different lifetimes, the comparison must be further adjusted to take this into account, resulting in reference flows of e.g.

- 5 times 3 bulbs of 3000 lumen with a lifetime of 10000 hours each, equal to
- 10 times 2 bulbs of 4500 lumen with a lifetime of 5000 hours each.

When comparing paints with the same obligatory product properties (e.g. minimum 98% opacity and minimum 5 years durability), differences in covering ability (a positioning property) will determine the reference flow of the different paints, e.g. a ratio of 2.3 litres of paint A to 1.9 litres of paint B to 1.7 litres of paint C etc.

In comparing different alternatives for hand drying, the dispenser design may determine the size of the reference flow of tissue paper.

In comparing 0.5-litres one-way bottles with 0.4-litres returnable bottles, the amount of bottles needed to fulfil the same function of protecting a certain amount of beverage is determined by two properties: the volume and the return rate of the returnable bottles (with a return rate of 90%, a reference flow of 125 returnable bottles would protect the same amount of beverage as the reference flow of 1000 one-way bottles).

APPROPRIATE TESTS

AND MEASURES

When determining the relative performance of different products, test conditions and measurement methods should be appropriate to the intended comparison. It may not always be adequate to use the information from the producer.

Examples:

It should be ensured that the test of the covering ability of the paints have been performed on a surface with similar properties as the surface for which the paint is intended in the specific life cycle assessment.

SYSTEM EXPANSION

For each of the properties identified as leading to differences in the way that the compared systems interact with other systems, the system boundaries must be modified to avoid this difference.

This is parallel to the procedure for handling co-products, which also lead to a need for modifying the system boundaries to include the processes affected by the differences in amounts of co-products from the analysed systems (see also the technical report: "Market information in LCA").

What is important in this step, is the description of the difference between the analysed products and a general description of the system modifications necessary to avoid this difference. The description must include any difference, which leads to additional processes in one or more of the analysed product systems. Also future processes, such as additional needs for maintenance, replacements, waste treatment, or recycling of raw materials must be included in the description, whenever these processes are planned or can be foreseen to be necessary. This is one of the places where it may be relevant to apply several alternative scenarios to reflect the limits of knowledge.

Examples:

In the comparison of 3 light bulbs of 3000 lumen to 2 bulbs of 4500 lumen, it may be necessary to include the sockets and other fixtures which may be affected by the choice. Furthermore, if the heat given off from the bulbs (which would normally be a market-irrelevant property) is not equal, this will affect the need for room heating and/or cooling (unless it is an outdoor lighting). Thus, the reduction in heating requirement and/or increase in cooling requirement must be included in the comparison.

In the above example, the difference in lifetime of the two bulbs was simply taken into account when calculating the relative performance of the two light bulbs. While this adjustment may be an acceptable procedure for a comparison of light bulbs, more long-lived products, such as refrigerators with life times of 10 or 20 years it require that technology development is taken into account. One refrigerator with a lifetime of 20 years cannot simply be compared to two successive, present-day refrigerators with a lifetime of 10 years. The refrigerators available 10 years from now are certain to be more energy efficient (i.e. having lower energy input per functional unit) than the

present, so the energy efficiency of the second refrigerator of the 10 + 10 years alternative must be determined by forecasting, while the energy efficiency of the 20 years alternative is fixed.

It should be noted that the behaviour of the customer may be affected differently by the different product alternatives. This is especially relevant when studying consumer products and may often significantly affect the outcome of the study. Thus, it is necessary to include the entire change in consumer behaviour in the reference flow.

INCLUDING CHANGES IN CUSTOMER BEHAVIOUR

Examples:

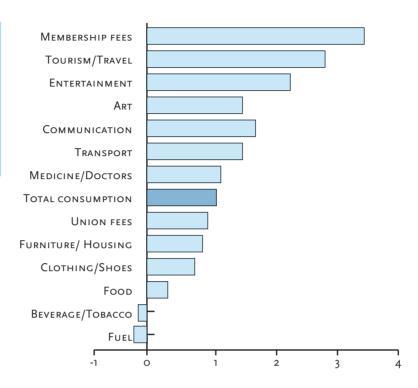
A comparison of refrigerators may be based on their internal and/or external volume. The primary function is obviously related to their internal volume, but the external volume may be an obligatory property, if the refrigerator is to be fitted into an existing kitchen. If the external volume is required to be equal, the internal volume may differ because of differences in insulation thickness. This may cause differences in behaviour of the user (e.g. shopping more often, storing certain items outside the refrigerator, or adding another secondary refrigerator elsewhere in the house). Each of these changes in behaviour will involve changes in different processes, which then have to be included in the study. If, on the other hand, the internal volume is required to be equal (i.e. is an obligatory property), a change in insulation thickness may require adjustments in the physical surroundings of the refrigerator (the other kitchen furniture). If both the internal and the external volumes are regarded as obligatory properties, obviously no adjustment is possible that can accommodate the change in isolation thickness. This illustrates that the obligatory properties also determine which products it is possible to include in the study.

In the comparison of 0.5-litres one-way bottles with 0.4-litres returnable bottles, it may - as mentioned in section 3.2 - be necessary to investigate how the difference in volume affects the consumption of the beverage. If the consumer regards 1 bottle equal to 1 bottle, the total consumption of beverage will decrease when the returnable bottles are introduced. In this case, the packaging cannot be studied independent of its contents. The goal of the study may then have to be redefined to allow a comparison of beverage plus packaging taking into account the changes in consumption.

If there is a large price difference between different product alternatives at the end consumer level, and you wish to model the environmental impacts of this situation correctly, the reference flow of the cheaper alternatives may - as mentioned in section 3.1.1 - have to be adjusted to include the alternative spending of the money saved. This addition should ideally model the marginal spending by utilising information on what products increase their market volume when the spending increases, as presented in figure 9.

INCLUDING EFFECTS OF PRICE DIFFERENCES

FIGURE 9.
THE DISTRIBUTION OF
1% GROWTH IN PRIVATE
CONSUMPTION IN THE
PERIOD 1977-1997 IN
DENMARK. CALCULATED
BY THE COPENHAGEN
INSTITUTE FOR
FUTURES STUDIES



Note that this is generally only relevant for price differences at the end consumers, since at enterprises the price differences seldom have any lasting effects due to the tendency of marginal profits and wages to level out across all industries.

A similar adjustment may be required if the there is a large difference between the product alternatives in terms of time consumption at the end consumer level. In this case, the timesaving alternatives may have to be adjusted to include the changes in overall behaviour as a result of the additional time available in these alternatives.

DETAILS OF SYSTEM EXPANSION CAN BE POSTPONED

To determine exactly what additional processes are to be included as a result of differences between the analysed systems often requires more detailed investigation. This investigation, which follows the same procedure as for determining the system expansions related to co-products, does not have to be finalised as part of the procedure described here.

Similarly, the detailed description of the additional processes may be referred to the general description of what is included in and excluded from the analysed systems.

REPORTING OF SYSTEM EXPANSIONS

For the final reporting, it is appropriate to report all system expansions in one place, both those relating to product properties and those related to co-products. In order to avoid misunderstandings as to the extent of the systems described by the functional unit, the appropriate place for reporting

all system expansions (including those from handling of co-products) is in close conjunction with the description of the functional unit. Also, it is recommended that in the presentation of the outcome of the study (inventory tables etc.), the influences of system expansions should be presented separately.

3.4 SUMMARY OF THE PROCEDURE IN CHECKLIST FORM

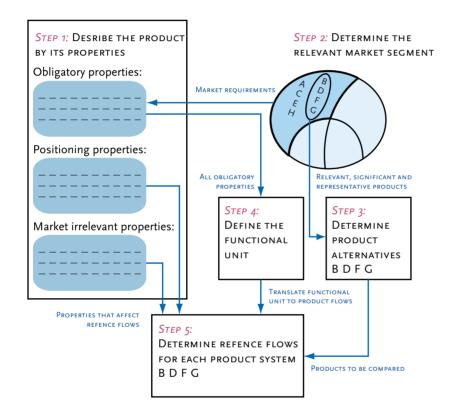


FIGURE 10.
INFORMATION FLOW
BETWEEN THE FIVE STEPS
IN THE PROCEDURE

Step 1: Describe the product by its properties

- ➤ Identify out of all the properties of the studied product those properties that the product must have in order to be at all considered as a relevant alternative. These, so-called obligatory product properties are the properties that are to be included in the functional unit.
- ➤ Analyse systematically all product properties and judge for each one whether it leads to differences in the amount of substituted product or in t he interaction with other product systems. If several such additional properties can be identified, investi-gate whether one of the properties can be identified as the one determining the difference in performance.
- ➤ Use a broad function-based perspective, i.e. based on the needs fulfilled by the products (e.g. "seating support during one year") rather than based on

the physical products themselves (e.g. "chairs") to avoid a (too) narrow product perspective, i.e. when studying intermediate products, components, or products that are otherwise very dependent on other products.

Step 2: Determine the relevant market segment

➤ Identify the market segment in which the potential product substitution is taking place (geographically, temporally, and in terms of customer segment).

Step 3: Determine the relevant product alternatives

➤ Out of the products that may be involved in a product substitution (as identified in the previous steps), determine what products shall be included in the study. This depends on the goal of the study.

Step 4: Define and quantify the functional unit, in terms of the obligatory product properties required by the market segment.

- ➤ The relevant market segment and the obligatory product properties were already determined in the previous steps. Thus, what remains to be done in this step is the quantification.
- ➤ As a reference unit, the size of the functional unit is in principle arbitrary. However, two rules of thumb may be applied:
 - When studying substitutions involving the entire market of a major product or process, choose a functional unit of the same magnitude as the affected market.
 - For small substitutions, set the size of the functional unit equal or close to the annual per capita consumption of the studied product (facilitates the comparison of the outcome of the study to other known quantities).

Step 5: Determine the reference flow for each of the product systems.

- ➤ Translate the abstract functional unit into specific product flows for each of the compared systems.
- ➤ Take into account all those properties, which were identified in step 1 as determining for a performance difference.
- > For each of the properties identified as having a determining influence on the amount of product consumed, determine a relative measure of the extent to which the studied products are expected to substitute each other. Relate this to the functional unit.
- ➤ For a composite product, the reference flow will typically be identical to the parts list of the product, multiplied by the relevant factors to scale it to the functional unit.

➤ For each of the properties identified as leading to differences in the way that the compared systems interact with other systems, modify the system boundaries to avoid these differences. Include all significant changes in consumer behaviour. More detailed investigation, to determine exactly what additional processes are to be included as a result of differences between the analysed systems, does not have to be finalised as part of the procedure described here, but may be postponed to the general description of what is included in and excluded from the analysed systems.

4. Specific concerns regarding long time horizons

4.1 PRODUCTS WITH A LONG LIFE TIME

For most physical products, a certain minimum lifetime or durability is an obligatory property, although it may not always be recognised explicitly. For some products, the end-of-life may typically be determined by conditions in the product environment (e.g. replacement of the surroundings of which the product is a part, developments in fashion or technical capacity), and in these instances, the role of the lifetime is typically limited to the obligatory minimum. For other products, where the end-of-life is determined by technical properties of the product itself, the actual lifetime may play an important role as positioning property and may vary a lot among products in the same market segment. In the latter instances, equivalence between the different products needs to be ensured by adjusting the reference flow following the procedure outlined in section 3.3.

Examples:

For office chairs, their durability is mostly taken for granted, i.e. a certain minimum lifetime (of 7-8 years for computer workstation chairs) is implicitly considered an obligatory property. The actual difference in lifetime may vary, but does not play a role as a positioning property, since the chairs are often replaced for other reasons than technical failure (e.g. office refurbishment or technical developments).

For a battery, the lifetime is an important positioning property. In a comparison of two batteries with different lifetimes, it will normally be acceptable to adjust the reference flow according to their relative lifetime, although issues as stability of the output over time may also be regarded as relevant for some applications. A special market niche for long-lived batteries may be identified, consisting of consumers that wish to avoid frequent replacements.

As products age, their ability to fulfil the original functions may decline. This decline may be expected and/or accepted by the user, and may thus be included in the definition of the functional unit. When the decline is unacceptable, the product will be replaced.

After replacement, the product may still be used for other purposes where the expectations are lower (cascading). Equivalence between different products during the secondary use is typically treated by system expansion.

When the office chair looses essential functionality or falls beyond acceptable aesthetic appearance it may be moved from the office but not discarded entirely. It may be placed to serve a secondary use in a summerhouse, a workshop or the like. During this secondary use, the office chair can substitute (delay the purchase of) other sitting support devices, that would not be considered comparable with the office chair in the first place. Therefore, it would not be correct to regard the secondary use as a prolongation of the life time of the office chair, providing the service described in the functional unit.

DECLINE IN FUNCTIONALITY

CASCADING TO SECONDARY USE

OFFICE CHAIR EXAMPLE



Instead, the secondary use should – when significant - be treated by system expansion, crediting the office chair for the other chairs substituted for the time period in question.

4.2 STUDIES WITH A LONG TIME HORIZON

Life cycle studies may well have a long time horizon, even when concerned with short-lived products, as e.g. when studying the possible strategies for a future food supply. Compared to life cycle studies with a short time horizon (such as those relating to purchase requirements or ecolabelling of products on the existing market), studies with a long time horizon must deal with the following changing conditions:

- ➤ Future markets may have different segmentation than the present because of changes in regulation or administration, or changes in consumer culture. In general, markets tend to become more transparent and more geographically homogenous and the market access less regulated, but at the same time they become more segmented with regard to quality requirements. Also, there is a tendency for positioning properties to become obligatory with time (e.g. five wheels on office chairs).
- ➤ New competing alternatives may have been introduced on the market, which may therefore have to be included in the study (e.g. new ergonomic features of office chairs based on current research).
- ➤ The conditions used when determining product equivalence may change in time, so that the relative performance of the studied products or the interactions with other systems will be different in the future situation.
- ➤ The decision makers may have a larger influence on future markets and production conditions than on present, thus themselves affecting the above three points, creating new markets, new product alternatives and/or new conditions for equivalence. The mere existence of a new product alternative, may in itself lead to a change in the consumer expectations, which may affect the way the functional unit is to be defined. Whether products are regarded as comparable (belonging to the same market segment) and/or as equivalent, may be also be influenced by the price of the alternatives and by the additional information given along with the products, e.g. information on their environmental performance. Thus, for studies with a long time horizon, it may be reasonable to compare products, which are not immediately regarded as comparable and/or equivalent, but where it is expected that they will be regarded as comparable and/or equivalent under specified future conditions of price and information.

FORECASTING FUTURE MARKET CONDITIONS

Methods for forecasting future market conditions are described in the technical report: "Market information in LCA."

5 Uncertainty

5.1 CAUSES OF UNCERTAINTY

In the procedure outlined in Chapter 3, the following uncertainties may need consideration:

- ➤ Uncertainties from conceptual errors (assuming importance of irrelevant information and disregarding relevant information) throughout the procedure.
- ➤ Uncertainties in the test conditions and measurement methods for determining reference flows.
- ➤ Uncertainties in determining the precise nature of the interaction with other product systems.

Conceptual errors may arise when determining the relevant product functions:

Overlooking an obligatory product property may lead to assuming a substitution that cannot take place in practice. In parallel, assuming a product property to be obligatory although it is not, may lead to a disregard for a substitution that actually will take place. The size of the uncertainty will be determined by the difference between the market segments with respect to the product property in question.

UNCERTAINTY FROM CONCEPTUAL ERRORS

It is a crucial assumption for the study of the office chair that the more advanced seat and armrest adjustment functions are obligatory properties. If these functions were in fact not obligatory, several other alternatives might have been included in the comparison. Omitting the mechanics providing the seat and arm rest adjustment functions could lead to significant savings in environmental impact, e.g. around 40% of the photochemical ozone formation from the product system of the chair in figure 4.

OFFICE CHAIR EXAMPLE



In a similar way, conceptual errors may arise when determining the relevant market segment:

- either when assuming a possibility of a substitution that can not take place in practice (e.g. assuming that a labourers' chair could be sold as a computer workstation chair). The size of this uncertainty is determined by the difference between product alternatives in the different market segments.
- or by disregard for a substitution that actually will take place (e.g. disregarding that a German chair could be sold in Denmark or that two computer workstation chairs could substitute each other). The size of this uncertainty is determined by the variation within the market segment, which means that it will typically be lower than the above difference between market segments.

Also in determining the relevant product alternatives, conceptual errors may be the disregard of relevant alternatives, or the inclusion of irrelevant alternatives. The size of this uncertainty depends on the difference between product alternatives within the identified market segment. Therefore, these

uncertainties are typically lower than the above uncertainties related to differences between market segments.

When determining the reference flows, conceptual errors may be a similar disregard for properties which determine differences in the amount of product consumed, or inclusion of irrelevant properties.

UNCERTAINTIES IN
MEASUREMENT OF
RELATIVE
PERFORMANCE

Even when the correct properties have been identified, uncertainty may be caused by bias in the test conditions and uncertainty in the measurement methods used to determine the relative performance of the studied products.

Example:

In a comparison of lighting alternatives, the lifetimes of the bulbs may be assessed to 10000 and 5000 hours respectively. The lifetimes are assessed with an uncertainty of +/- 10%. The test conditions have no bias towards particular bulbs.

Also in determining the interaction with other product systems, uncertainties may arise from conceptual errors, i.e. disregard of an interaction with another product system, or assuming a non-existent interaction.

UNCERTAINTY FROM SYSTEM EXPANSION

Furthermore, there may be uncertainties from the procedure of determining the additional processes to be included in the product systems. These uncertainties are described in more detail in the technical report "Market information in LCA."

5.2 MINIMISING UNCERTAINTIES

To minimise the uncertainties described above, the following precautions should be taken:

- ➤ To minimise the probability of conceptual errors and bias, stringency should be observed throughout the procedure, especially in collection, documentation and interpretation of market data and data on functionality of the products. An independent critical review procedure can contribute to reduce this source of error.
- > Special caution should be observed with respect to the largest sources of uncertainty, i.e. the market segmentation. Conservative assumptions (i.e. assuming no substitution) will typically give less uncertainty than liberal assumptions (i.e. assuming substitution), but when in doubt it is preferable to report the uncertainty and include several alternative scenarios to reflect the limits of knowledge. The extent of such alternative scenarios depends on the needs of the target group for the study.

Annex 1. Some important terms used in this document

In general, conformity with the terminology of the ISO standards (the 14040-series) has been sought.

A product substitution is a replacement of one product or group of products with another product or group of products. A product substitution can be defined as small, marginal or large according to the following definitions:

A product substitution is defined as *small* or *marginal* when it does not in itself affect the determining parameters of the overall market situation, i.e. the direction of the trend in market volume and the constraints on and production costs of the involved products and technologies. The consequences of the substitution can thus be assumed linearly related to the size of the substitution.

A product substitution is defined as *large* when it in itself affects the determining parameters for the overall market situation, i.e. the direction of the trend in market volume and the constraints on and production costs of the involved products and technologies.

An obligatory product property is a property that the product must have in order to be at all considered as an object of product substitution.

A positioning property is a property that is considered nice to have by the customer and which may therefore position the product more favourably with the customer relative to other products with the same obligatory product properties.

A market-irrelevant product property is a property that does not play a role for the customers preferences and therefore does not affect product substitutability, but may influence the reference flow (see below).

A market segment is defined in terms of clearly distinct requirements for obligatory product properties with a minimum of overlap to other segments, so that all products targeted for a segment are considered substitutable by the customers of this segment, while there should be low probability that a product targeted for another segment would be considered substitutable, implying that product substitution from segment to segment can be neglected.

A functional unit is a quantified description of the performance of the product systems, for use as a reference unit.

A reference flow is a quantified amount of product(s), including product parts, necessary for a specific product system to deliver the performance described by the functional unit.

A system expansion is the modification of the system boundaries to include all processes, which are significantly affected by the studied substitution.

The *environment* is the surroundings in which an organisation operates.

An *environmental* impact is any change to the environment, whether adverse or beneficial, resulting from an organisation's activities or products.

Environmental exchanges are environmental inputs to a product system (resources), environmental outputs from a product system (emissions to air, water and soil) as well as environmental relations of a product system which are not directly connected to its inputs and outputs (e.g. land use, physical impacts, non-chemical aspects of occupational health, welfare of workers and domestic animals).